MONTHLY INVESTMENT REPORT (unaudited) PURPOSE OF REPORT

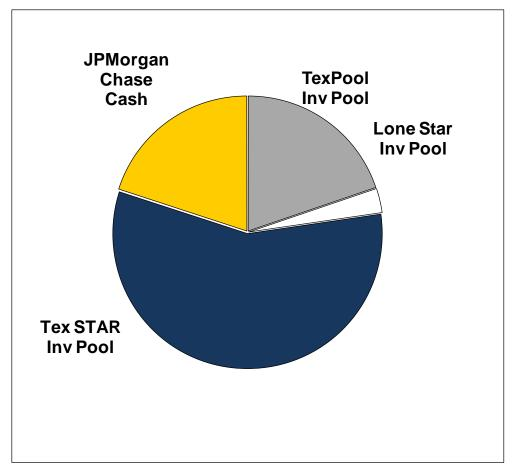
- State compliance with state law, HCDE policy and investment strategy.
 Texas Government Code, Section 2256, Public Funds Investment Act; and HCDE CDA (LEGAL) and CDA (LOCAL), Other Revenues: Investments
- Describe investment position at report date.
 Schedule 2 HCDE Portfolio by Investment Type Schedule 8 – PFC Portfolio by Investment Type
- State account or fund for each investment asset.
 Schedule 5 HCDE Investment Earnings Reports
 Schedule 12 PFC Investment Earnings Reports
- State book and market value for each investment asset at beginning and end of the period [quarter].
 Schedule 7 HCDE Inventory Report Schedule 10 – PFC Inventory Report
- Present a summary statement for each pooled fund group, including beginning market value; additions and changes to market value during the period [quarter]; and ending market value.

Schedule 7 – HCDE Inventory Report Schedule 10 – PFC Inventory Report

MONTHLY INVESTMENT REPORT (unaudited) INVESTMENTS BY FUND BY TYPE AT December 31, 2012

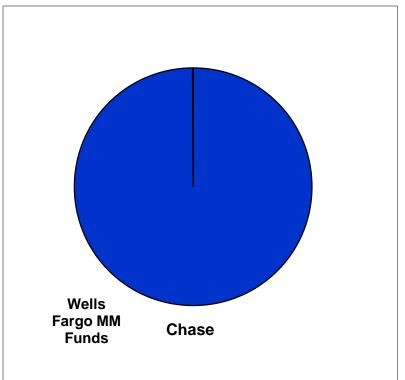
INVESTMENT TYPE	(a) GENERAL FUND	(b) RETIREMENT LEAVE FUND	(c) AGENCY FUNDS	(d) TOTAL HCDE (a) + (b) + (c)	(e) PUBLIC FACILITY CORP	(f) TOTAL FUNDS (d) + (e)
Lone Star						
Investment Pool	501,675	-	-	501,675	-	501,675
TexPool						
Investment Pool	2,526,558	865,467	-	3,392,026	-	3,392,026
TexSTAR						
Investment Pool	11,802,704	-	-	11,802,704	-	11,802,704
Bank-Cash	3,603,028	-	27,221	3,630,250	1,048,577	4,678,827
Totals:	18,433,966	865,467	27,221	19,326,654	1,048,577	20,375,231

MONTHLY INVESTMENT REPORT (unaudited) HCDE Portfolio by Investment Type at December 31, 2012 \$19,326,654



HCDE					
INVESTMENT TYPE	AMT INVESTED	% OF TOTAL			
Bank Money Market Fund Sweep	\$3,630,249	19%			
Investment Pools	\$ 15,696,405	81%			

MONTHLY INVESTMENT REPORT (unaudited) HCDE Portfolio by Investment Type at December 31, 2012 \$1,048,577



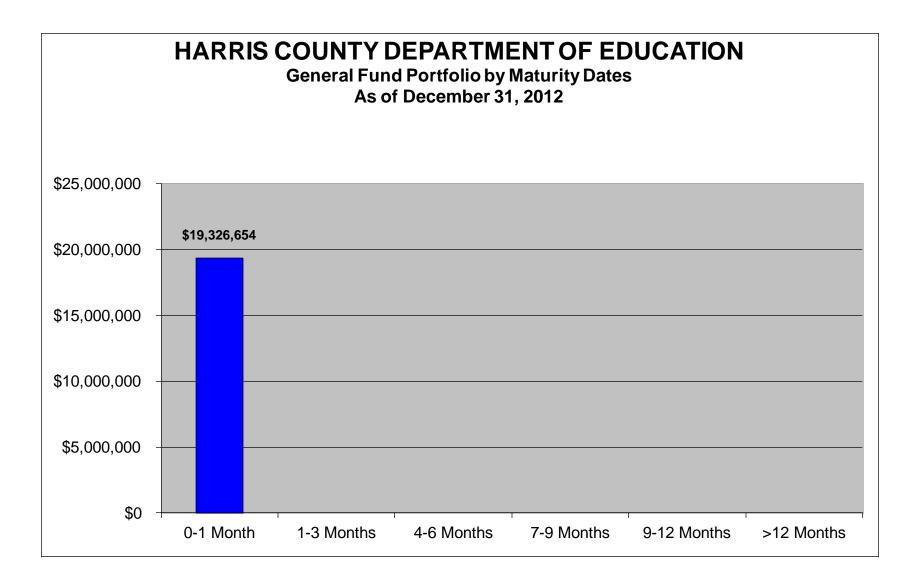
HCDE PFC				
INVESTMENT TYPE AMT % OF TOTA INVESTED				
Bank Money Market Fund Sweep	\$1,048,577	100%		

MONTHLY INVESTMENT REPORT (unaudited) Investment Portfolio Comparison

December 31, 2011 vs. December 31, 2012

	2011	2012	\$ INCR(DECR)	% INCR(DECR)
HCDE:				
Lone Star Inv. Pool	1,259,813	501,675	(\$758,138)	-60%
TexSTAR Inv. Pool	8,587,557	11,802,704	\$3,215,148	37%
TexPool Inv. Pool	3,659,964	3,392,026	(\$267,938)	-7%
Bank – Sweep & Checking	3,909,055	3,630,250	(\$278,805)	-7%
Totals:	\$17,416,389	\$19,326,654	\$1,910,266	11%
HCDE PUBLIC FACILITY CORPORATION:	1,048,616	1,048,577	(\$39)	0%
Totals:	\$ 18,465,005	\$ 20,375,231	\$1,910,227	11%

MONTHLY INVESTMENT REPORT (unaudited)



MONTHLY INVESTMENT REPORT (unaudited) Investment Portfolio at December 31, 2012

HCDE: Book Value	\$19,326,654
Market Value	\$19,326,654
Unrealized Gain/(Loss) *	(\$0)
 Fiscal Year-to-Date Earnings, HCDE Funds: 	\$9,233
HCDE PFC: Book Value	\$1,048,577
Market Value	\$1,048,577
Unrealized Gain/(Loss) *	(\$0)
 Fiscal Year-to-Date Earnings, HCDE PFC Funds: 	\$-

* The loss will not be realized if HCDE holds investments until maturity.

MONTHLY INVESTMENT REPORT (unaudited) Summary Report at December 31, 2012

	1
Beginning Book Value	\$16,121,345
Beginning Market Value	\$16,121,345
Beginning Weighted Average to Maturity	
	1 Day
Ending Book Value	\$19,326,654
Ending Market Value	\$19,326,654
Earnings for Period	\$2,324
Change in Book Value	\$3,205,310
Change in Market Value	\$3,205,310
Ending Weighted Average to Maturity	1 Day
Period Average Yield	0.14%
Period Average Benchmark **	
	0.076%

MONTHLY INVESTMENT REPORT (unaudited) Investment Interest Rates and Yields Earned FY2011-12 Compared to FY2012-13

	BANK %		BANK % INV POOLS % US /		U S AGE	NCIES %	COMM PAPER %	
	FY12	FY13	FY12	FY13	FY12	FY13	FY12	FY13
SEP	-	-	.0811	.0917	-	-	-	-
OCT	-	-	.1012	.1018	-	-	-	-
NOV	-	-	.0913	.0918	-	-	-	-
DEC	-	-	.0510	.1016	-	-	-	-
JAN	-	-	.1015	-	-	-	-	-
FEB	-	-	.0912	-	-	-	-	-
MAR	-	-	.1012	-	-	-	-	-
APR	-	-	.0913	-	-	-	-	-
MAY	-	-	.1014	-	-	-	-	-
JUN	-	-	.1016	-	-	-	-	-
JUL	-	-	.1013	-	-	-	-	-
AUG	-	-	.1015	-	-	-	-	-

MONTHLY INVESTMENT REPORT (unaudited)

Q & A

I certify that the foregoing information is true and accurate to the best of my knowledge./s/ Jesus Amezcua, Assistant Superintendent/s/ Rosa Maria Torres, Chief Accounting Officer/s/ Teresa Coronado, Budget Analyst/s/ John Weber, A&R Compliance Manager

